#### Room 4 Optional Homework (Ms O' Flynn)

Hi Boys and Girls,

I hope you are well and you all have been enjoying the sunny weather. Below you will find some suggested work for the next two weeks. The work is optional so do whatever you can.

Since we have finished school we have missed celebrating some birthdays and some birthdays that are in the next two weeks. So I would like to wish a big "Happy Birthday" to Rebeka, Sonny, Lorrayne, Lucas, Jack, Jayden, Emily and Shams. I hope you all had a lovely day and you all enjoyed celebrating with your families. It will definitely be a birthday to remember!!  $\odot$ 

If you would like to email me pictures of your work I would love to see them or if you have any questions do not hesitate to contact me. My email is <a href="mailto:emer.watson7@gmail.com">emer.watson7@gmail.com</a>.

Stay safe,

Ms. O' Flynn

## Monday May 18th

Maths - Renaming tens and units (watch video to help you)

https://www.youtube.com/watch?v=1F3AycEDksY&t=56s

Planet Maths pg137

Spellings - "ea" words list 45 (Spellings attached at end of this document)

Put your spellings into sentences.

Wordwise p66 + 67 - Read the story "Monster Sale Now On" and answers the questions

Oxford Owl - Pick a book online and read a few pages - its free to sign up (https://www.oxfordowl.co.uk/for-home/find-a-book/library-page/

# Tuesday May 19th

Maths - click and watch this video <a href="https://www.youtube.com/watch?v=1F3AycEDksY&t=56s">https://www.youtube.com/watch?v=1F3AycEDksY&t=56s</a>

Planet Maths pg 138

Spellings -"ea" words list 46

Put spellings into sentences.

Wordwise pg 68 Watch video to help you understand

https://www.youtube.com/watch?v=SUp-nnGusvk

Reading Oxford Owl - continue with book

Wednesday May 20th

## Maths click and watch this video on adding tens and units https://www.youtube.com/watch?v=ayFAh4VNMFA

Planet Maths pg 139

Spellings - "ea" words list 47

Put spellings into sentences.

Free writing - " have a pet Monster" (Would you like to have a pet monster? What sort of monster would you buy? What colour would it be? What would ye do together? Draw a picture of your monster.

Reading - Oxford Owl (read a few pages of a book)

Earthlinks pg74 + 75 "The Story of the Frog" (Watch video)

https://www.youtube.com/watch?v=F3EIGMVU6SY

#### Thursday May 21st

Planet Maths pg 140

Spellings - list 48

Put spellings into sentences.

Wordwise pg 69

Earthlinks pg pg 76 + pg 77 "The Story of Arachne"

Reading - Oxford Owl (read a few pages)

#### Friday May 22<sup>nd</sup>

Spelling Test on all spellings this week

Spelling worksheet attached below (can write answers into a copy)

Earthlinks pg 78

Planet Maths pg 141

Art - Octopus (see picture attached below)

Reading - Oxford Owl - (read a few pages)

#### Monday May 25th

Planet Maths pg 142

Spellings - "oo" words list 49 (spelling sheet attached below)

Put spellings into sentences.

Wordwise pg 70 + pg 71 Read the story "Spring Time" and answer the questions.

Reading - Oxford Owl (read a few pages)

Earthlinks pg 79

# Tuesday May 26th

Planet Maths pg 143

Spellings - "oo" words list 50

Put spellings into sentences.

Wordwise pg 72 - Watch the video to help you understand

https://www.youtube.com/watch?v=eTqgFj-gWek

Reading Oxford Owl - read a few pages

Earthlinks pg 80 + pg 81

# Wednesday May 27th

Planet Maths pg 144 Watch video to help

https://www.youtube.com/watch?v=JO1kgtyZ3Zk

Spellings - "oo" words list 51

Put spellings into sentences

News Copy - Write a few lines on what you have done this week and draw a picture.

Earthlinks pg 82

Reading - Oxford Owl - read a few pages

#### Thursday May 28th

Spellings - list 52

Put spellings into sentences

Planet Maths pg 145

Wordwise pg 73

Earthlinks pg 83 Watch video <a href="https://www.youtube.com/watch?v=t08AHr80ge4">https://www.youtube.com/watch?v=t08AHr80ge4</a>

Reading - Oxford Owl - read a few pages

Friday May 29th

Spelling Test on all spellings this week.

Spelling worksheet attached below (can write answers into a copy)

Planet Maths pg 146 + pg 147

Art - Cupcake picture (See attached picture)

Earthlinks pg 84 Watch video

https://www.youtube.com/watch?v=BfegL6UbX-0

#### Some Extra work if you run out or want to do more:

I have attached another document with some fun things to do if you run out. It's labelled Extra Work for first class. Enjoy©

Also do not forget that Da Vinci are still printing children's homework for free if you would like your pages printed. All the information is on the picture:

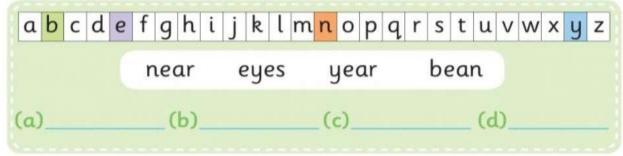


# Spellings for week beginning May 18th



Write the list words in alphabetical order.





Match. Write each list word properly.

| (a) | weak | • | • ehac | $\rightarrow$ |    |
|-----|------|---|--------|---------------|----|
| (b) | deaf | • | • sue  | $\rightarrow$ |    |
| (c) | each | • | • onw  | $\rightarrow$ |    |
| (d) | use  | • | • keaw | $\rightarrow$ |    |
| (e) | hear | • | • dfea | $\rightarrow$ | >_ |
| (f) | own  |   | • hrea | $\rightarrow$ |    |

Read the clues. Write the answers.

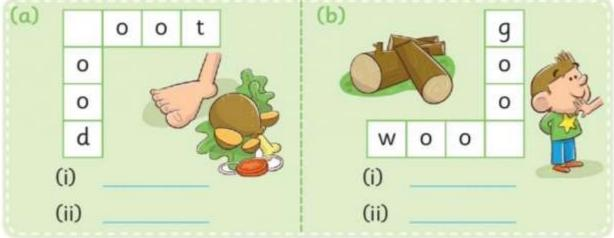
| (a) | It can be breakfast,<br>lunch or dinner. |  |
|-----|--|--|
| (b) | Cannot hear!                             |  |
| (c) | Not alive!                               |  |
| (d) | You use them to see.                     |  |
| (e) | To feel scared!                          |  |
| (f) | A body part that sits on your neck.      |  |



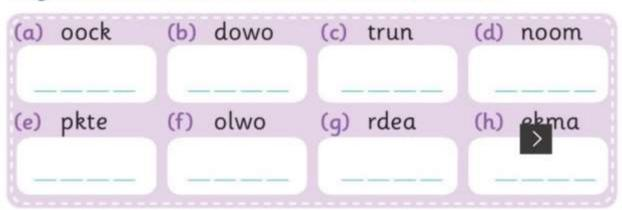
Spellings for week beginning May 25th

| W          | EEK S     | (b) The lon | as in book. |    | MY SPECIAL S | PELLINGS |  |  |
|------------|-----------|-------------|-------------|----|--------------|----------|--|--|
|            | list      | shape       | write       | √× | write        | /x       |  |  |
| 49         | book      |             |             |    |              |          |  |  |
|            | cook      |             |             |    |              |          |  |  |
|            | look      |             |             |    |              |          |  |  |
|            | took      |             |             |    |              |          |  |  |
| 50         | good      |             |             |    |              |          |  |  |
|            | wood      |             |             |    |              |          |  |  |
|            | wool      |             |             |    |              |          |  |  |
|            | foot      |             |             |    | <u>&gt;</u>  |          |  |  |
| 51)        | food      |             |             |    |              |          |  |  |
|            | moon      |             |             |    |              |          |  |  |
|            | pool      |             |             |    |              |          |  |  |
|            | room      |             |             |    |              |          |  |  |
| <b>-</b> 0 | Key words |             |             |    |              |          |  |  |
| 52         | kept      |             |             |    |              |          |  |  |
|            | make      |             |             |    |              |          |  |  |
|            | read      |             |             |    |              |          |  |  |
|            | turn      |             |             |    |              |          |  |  |

Fill in the missing letters. Write the words. (b) (a) 0 g 0



Unjumble the letters. Write the list words.



Circle the mistake in each sentence. Write the correct word at the end.

- (a) Sam will reed his book tonight. The dog jumped into the pule. (c) I can hop on one fut.
- (d) Dad will kook dinner tonight.
- (e) It's your tern to fly the kite.
- (f) 'Luck at this mess,' shouted Mum.
- (g) The mune is bright in the sky.



In school we use an interactive programme called Bua Na Cainte 1. The children interact with the conversations, songs, stories and play various games. This is available for you to download for free on a computer/laptop.

- 1. Go to www.edco.ie/bua
- 2. Select the file which suits your computer either computer or Mac.
- 3. Select the class level you require, First Class which is Bua na Cainte 1 and click on it to start a download of the file.
- 4. Once the download has completed, click on the file to install and follow the on-screen instructions.
- 5. A Bua na Cainte icon will appear on your desktop. Once you select this icon a login page will open where you will need to enter the details included below. The login details can be used for all class versions.
- 6. Username: trial

Password: trial.

Prior to the Lockdown we were working on the theme Sa Bhaile. The children may enjoy revisiting the previous themes, singing the songs, listening to the stories and playing the games. It is no problem if the children want to explore the remaining themes, whatever they enjoy.