Room 7 Optional Homework (Mrs Cott/ Ms Healy)

Hi Boys and Girls,

So, boys and girls this is our last set of homework. Once you get to the last day you will be on your summer holidays! We want to congratulate you on the brilliant work you have done at home. It has not been easy not being in school but you and your parents have done an incredible job and we want to say well done! Hopefully in September we will be back in school again. Below you will find some suggested work for the last three weeks. The work is optional so do whatever you can.

If you would like to email us pictures of your work, we would love to see them or if you have any questions do not hesitate to contact us. Our email is leeniehealy82@gmail.com.

To the boys and girls celebrating their birthday in June, July and August, we would like to wish you all a big "Happy Birthday" !!! So to MaryAm, Jack, Celine, Mary Anna, Grace and Georgie, we hope you all have a lovely day and you enjoy celebrating with your families. It will definitely be a birthday to remember!! ©

It was such a pity we couldn't be in school to say goodbye. We will miss you all so much. Best of luck in Second Class next year, you will all be fabulous and we have told your incoming teacher how very lucky they are to be having you in their class. Just remember to do your best always and you will be great!

Enjoy the summer holidays and hopefully we will see you around the town again soon. Miss you all! \odot

Stay safe,

Mrs Cott and Ms Healy ©

Work starting Tuesday June 2nd

Maths: Subtracting tens and units (watch video to help you)

https://www.youtube.com/watch?v=68PTx-7kwH0

https://www.youtube.com/watch?v=REr2ggdvSRc

Planet Maths pg148

click and watch this video https://www.youtube.com/watch?v=sIIX9EDcHgE

Planet Maths pg 149

Planet Maths pg 150 (Watch the videos above again)

https://content.folensonline.ie/programmes/PlanetMaths/PM1/resources/activities/pm 1c 063/in dex.html

https://content.folensonline.ie/programmes/PlanetMaths/PM1/resources/activitya/pm_1c_062/index.html

Planet Maths pg 151

Spellings: Dolch Word List 9

Tuesday: has, find, only, us

Wednesday: three, our, better, hold

Thursday: buy, funny, warm, ate

Reading: Dolch word lists 1-9, Read 2/3 lists each day.

Oxford Owl - Pick a book online and read a few pages - its free to sign up

Click into Free e-book library and pick any book

(https://www.oxfordowl.co.uk/for-home/find-a-book/library-page/

Read poem: Your Best (attached)

Reading Sheet: The Lion and the Mouse (attached)

Starfall - www.starfall.com. Grade 1.

There are lots of different reading activities on starfall, maybe pick a different 1 each day to keep it fun. Learn to read; It's fun to read;

I'm reading; Talking Library; and more phonics.

(If you find that grade 1 is too difficult, click into kindergarten. There are some Lovely revision activities on this page that would be of benefit to all of the children, Click on the picture of the mouse or the picture of the abc blocks and there are lots more to explore too.

Writing: Continue your daily diary.

Daily sentences.

Some writing ideas for this week are: My Weekend

The Box (sheet attached)

Bio poem (sheet attached)

Pick any topic from the WRITE sheet.

Write a few lines on the topic in your English copy and draw a picture.

Earthlinks: Page 95: Planet Earth.

https://www.twinkl.ie/resource/t2-s-737-all-about-earth-powerpoint

Go on a nature walk/scavenger hunt: https://www.twinkl.ie/resource/us2-t-168-nature-walk-scavenger-hunt-

Nature photo frame activity: https://www.twinkl.ie/resource/nature-photo-frames-activity-t-tp-2549667

Art - Lollipop (See picture below)

Work starting Monday June 8th

Maths: Planet Maths Page 152- 154

Money worksheet: https://www.twinkl.ie/resource/roi-n-5276-up-up-and-away-money-addition-problems-activity-sheet

Money powerpoint quiz: https://www.twinkl.ie/resource/es-t-2545462-euro-money-matching-powerpoint

Spellings: Dolch Word List 9 - 10

Monday: full, those, done, use.

Tuesday: fast, say, light, pick.

Wednesday: hurt, pull, cut, kind.

Reading: Dolch word lists 1-10, Read 2/3 lists each day.

Oxford Owl - Pick a book online and read a few pages - its free to sign up

Click into Free e-book library and pick any book

(https://www.oxfordowl.co.uk/for-home/find-a-book/library-page/

Read poem: The Smile (attached)

Reading Sheet: The Fox and the Stork (attached)

Starfall - www.starfall.com. Grade 1.

There are lots of different reading activities on starfall, maybe pick a different 1 each day to keep it fun. Learn to read; It's fun to read;

I'm reading; Talking Library; and more phonics.

(If you find that grade 1 is too difficult, click into kindergarten. There are some Lovely revision activities on this page that would be of benefit to all of the children, Click on the picture of the mouse or the picture of the abc blocks and there are lots more to explore too.

Writing: Continue your daily diary.

Daily sentences.

Some writing ideas for this week are: My Weekend

Future school (sheet attached)

Summer poem (sheet attached)

Pick any topic from the WRITE sheet.

Write a few lines on the topic in your English copy and draw a picture.

Earthlinks: Page 96

I am an Amazing person sheet: https://www.twinkl.ie/resource/t-c-2549258-i-am-an-an-amazing-person-activity-sheet

My Family Tree: https://www.twinkl.ie/resource/au-h-25710-my-family-tree-activity-sheet

Art: Kite (See picture below)

Week starting Monday 15th June

Maths: Planet Maths Page 155, 156 and 160

Spellings: Dolch Word List 10 - 11

Monday: both, sit, which, fall.

Tuesday: carry, small, under, read.

Wednesday: why, own found, wash.

Reading: Dolch word lists 1-11, Read 2/3 lists each day.

Oxford Owl - Pick a book online and read a few pages - its free to sign up

Click into Free e-book library and pick any book

(https://www.oxfordowl.co.uk/for-home/find-a-book/library-page/

Read poem: Moving On (attached)

Reading Sheet: The Tortoise and the Hare (attached)

Starfall - www.starfall.com. Grade 1.

There are lots of different reading activities on starfall, maybe pick a different 1 each day to keep it fun. Learn to read; It's fun to read;

I'm reading; Talking Library; and more phonics.

(If you find that grade 1 is too difficult, click into kindergarten. There are some

Lovely revision activities on this page that would be of benefit to all of the children,

Click on the picture of the mouse or the picture of the abc blocks and there are lots

more to explore too.

Writing: Continue your daily diary.

Daily sentences.

Some writing ideas for this week are:

Free Writing - Write about the first thing you would like to do when the Coronavirus is over. (Where will you go? Who will you go with? What will you do? Draw a picture)

End of year activity sheet: https://www.twinkl.ie/resource/t-t-29006-end-of-the-year-writing-activity-sheet

End of year newspaper report: https://www.twinkl.ie/resource/roi2-e-112-the-school-times-newspaper-report-activity-sheet

End of year booklet: https://www.twinkl.ie/resource/roi-l-428-end-of-school-year-booklet

Earthlinks: You are finished your book now so have a look back and see if there are any pages that need to be filled in.

Cork County Council are creating a set of memories on era on covid. We would love if ye would take part. It will be an historical reference for their children and grandchildren in years to come. Please read attached.

Art: Father's Day Card - It is Father's Day on Sunday so make a nice card to give to your father.

Bucket (See picture below)

Father's Day Art (See picture below)

Some Extra work if you run out or want to do more:

We have attached another document with some fun things to do if you run out. It's labelled Extra Work for first class. Enjoy©


Also do not forget that Da Vinci are still printing children's homework for free if you would like your pages printed. All the information is on the picture:



The Lion and the Mouse

A lion was awakened from sleep by a mouse running over his face. Rising up with anger, he caught the mouse and was about to kill him. Then, the mouse interrupted saying, "If you would only spare my life, I would be sure to repay your kindness," The lion laughed and let him go.

It happened shortly after this that the lion was caught by some hunters, who bound him by strong ropes to the ground. The mouse, recognizing the lion's



roar, came and gnawed the rope with his teeth, and set him free!



The mouse then told the lion, "You ridiculed the idea that I would ever be able to help you. You didn't expect to receive from me any repayment of your favor. Now you know that it is possible for even a mouse to help out a lion."

Your Best

If you always try your best
Then you'll never have to wonder
About what you could have done
If you'd summoned all your thunder.

And if your best
Was not as good
As you hoped it would be,
You still could say,
"I gave today
All that I had in me."

Excerpt: "Suzie Bitner Was Afraid of the Drain" By Barbara Vance at SuzieBitner.com

The Box

l was wa wooden b say "hel voice was	lking dou ox by th Jist re	in libest erosid. Out.alli	erect who Suddenly and To	in I sau I heard in seene	a smal a voice con ta
ADICG MITS	coming f	from the	ага юз Бах	id zerbe	CSU. MOS
				<	
					_

man begginner ideal com



8	
Wishes to	
Dreams of	
Wants to	
Wonders about	
Fears	
Is afraid of	
Likes	
Believes in	
Loves	
Plans to	

THE SMILE

Lovethispic.com

had an extra smile When left the house today thought 'a give it to someone passed along the way. tried to give the smile away But incredibly Each time gave it to someone They'd give it back to me. So now have a bunch of smiles, What am | to do? think I'll keep a couple And then give the rest to you!

The Fox and the Stork

Once upon a time the fox and stork were good friends. The fox invited the stork to dinner, and for a joke he put some soup in a very shallow dish.

The fax could easily eat the soup but the stork could only wet the end of her very long beak. The fax said sorry the soup was not to her liking.

The stork left feeling very hungry. The stork invited the fox to dinner. The dinner was put into a long, thin container which the fox could not reach into. The stork told the fox she would not say sorry.

Mond of the story One bod furn deserves another

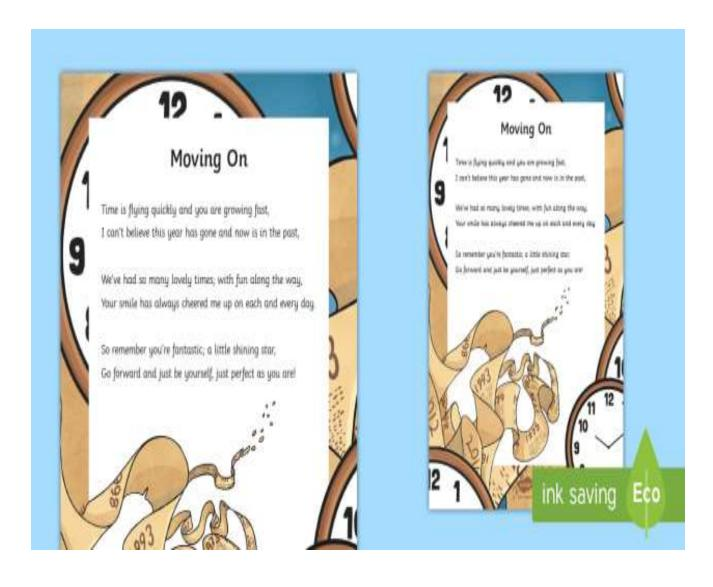


Future School

00 155			
st will se st will te	hod be like in 50 ; eg learn?	gesies? How will studente	s les
			_
			_
			_
			_


www.bogglesworklast.com





The Tortoise and the Hare

......



The hare was boasting about his speed to the other animals. "I have never been beaten. I challenge any one here to race me!" he told them.

The tortoise said quietly "I accept your challenge". The hare laughed, "That is a good joke, I could dance around you all the way!"

The tortoise smiled, "Keep your boosting until you've beaten me Shall we race?"

A course was made. Once started, the hare diarted almost out of sight. However, he soon stopped, and to show his contempt for the tortaise, he lay down to have a nap. The tortaise pladded on and on, and when the hare awake from his nap, he saw the tortaise just near the finish line. He could not run up in time to save the race. The fortaise had won.

Moral of the story: Pludding wins the race.

We want your your Covid-19 memories



Cork County Council's Library & Arts Service is on a mission to document the lived experiences of people across County Cork during this global COVID 19 pandemic, through a 'Collection of local stories from Covid-19 for Future Generations'

Send your photos, reflections, stories and poems to localstudieslibrary@corkcoco.ie









<u>Irish</u>

In school we use an interactive programme called Bua Na Cainte 1. The children interact with the conversations, songs, stories and play various games. This is available for you to download for free on a computer/laptop.

- 1. Go to www.edco.ie/bua
- 2. Select the file which suits your computer either computer or Mac.
- 3. Select the class level you require, First Class which is Bua na Cainte 1 and click on it to start a download of the file.
- 4. Once the download has completed, click on the file to install and follow the on-screen instructions.
- 5. A Bua na Cainte icon will appear on your desktop. Once you select this icon a login page will open where you will need to enter the details included below. The login details can be used for all class versions.
- 6. Username: trial

Password: trial.

Prior to the Lockdown we were working on the theme Sa Bhaile. The children may enjoy revisiting the previous themes, singing the songs, listening to the stories and playing the games. It is no problem if the children want to explore the remaining themes, whatever they enjoy.